

REPORT AUTHOR

Steve Ambridge

Director, Primary Servicing +44 (0)20 7182 2896

steve.ambridge@cbre.com

INTEREST PERIOD:

15/8/2017 - 15/11/2017



CBRE

Contents

- 1 Executive Summary
- 2 Loan Distribution
- Repayments / prepayments
- 4 Balance / Valuation History (Cut off)
- 5 Balance / Valuation History (Current)
- 6 Top 10 Tenants
- 7 Lease Expiry Profile
- 8 Vacancies / Voids
- 9 Notes to Table (1 Report)
- 10 Loan Obligations Repaid
- 11 Deliquency Information
- 12 Special Notices
- 13 Contacts



Unless stated otherwise all amounts in this report are in GBP (£)

Effective Date
Loan Balance
Scheduled Amortisation for Period
Unscheduled Amortisation for Period
Partial Repayment
Full Repayment
Number of Loans
Number of Properties
Number of Tenants (Commercial)
Number of Delinquencies
Number of Loans not Current (Whole Loan)

Weighted Average ICR on securitised loan balance
Weighted Average LTV Ratio on securitised loan balance

# Loans currently in Special Servicing	
Outstanding Loan Balance of Loans in Special Servicing	
% of Total Pool of Loans in Special Servicing	

Current	Previous	Issue		
15/11/2017	15/08/2017	14/12/2006		
33,230,905	33,730,905	260,872,748		
0	0			
500,000	600,000			
0	0			
0	0			
1	1	6		
1	1	22		
3	3	86		
0	0	0		
0	0	0		
544.9%	597.7%	130.6%		
97.7%	99.2%	69.9%		

1	1	
33,230,905	33,730,905	
100.00	100.00	

Summary Comments:

Loan 5 (Fern), Works on site have mainly paused due to the aftermath of the fire at Grenfell Tower. A further cash sweep amortisation amount of £500,000 has been paid this IPD.

Interest is calculated on an Actual/365 day count basis.

LTVs have been calculated using the most recently available property valuations.



	C	DRIGINAL BALANCES	3		CURRENT BALANCES										Interest Rate (incl. Margin)%	
Loan Name	Whole Loan	Securitised Portion	B Loan	Whole Loan	Securitised Portion	B Loan	Loan Maturity	Original Securitised LTV%	Current Securitised LTV%	Original Whole Loan LTV%		Remaining Loan Term (Mths)		Whole Loan	Securitised Portion	Mortgage Repayment Type
1 - Castle Properties (Jersey) Limited	11,320,000	11,320,000		0	0	0	31/01/2011	79.2		79.2						Loan Prepaid 25/10/2010
2 - Chainmill Properties Limited	46,290,000	40,000,000	6,290,000	0	0	0	12/05/2013	65.6		75.9						Loan Prepaid 4/9/2012
3 - Kirkglade Limited	149,810,000	129,810,000	20,000,000	0	0	0	31/10/2016	69.4		80.1						Loan repaid at Maturity 31/10/2016
4 - Carlton House Investments Limited	12,440,000	12,440,000		0	0	0	31/10/2016	80.3		80.3						Loan Repaid 10/4/2017
5 - Fern Trustee 1 Ltd and Fern Trustee 2 Ltd as Trustees for Buchanan House Unit Trust	49,873,073	43,873,073	6,000,000	39,362,748	33,730,905	5,631,843	31/10/2013	75.0	97.7	85.3	114.2	0	180,314	2.3396%	2.2236%	Loan Expired
6 - Oriel Property Limited	32,999,542	23,429,675	9,569,867	0	0	0	31/10/2011	60.0		84.5						Loan Repaid 5/3/2012
Totals	302,732,615	260,872,748	41,859,867	39,362,748	33,730,905	5,631,843	5,631,843 Weighted Average * includes 1% default Margin				Margin	•				
Notes:		•	•		•	•	1	69.9	97.7	80.8	114.2	1				

Page 2

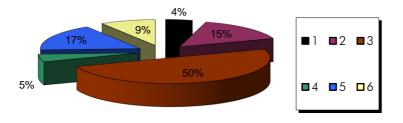


	Whole	e Loan	Securitisation							
Reference Obligation	Original Whole Loan	Current Amount Outstanding	Original Loan	Repayment Amount	Prepayment Amount	Cumulative Scheduled Amortisation	Cumulative Unscheduled Amortisation	Unpaid Amortisation	Current Amount Outstanding	
Castle Properties (Jersey) Limited	11,320,000	0	11,320,000	9,731,330	1,588,670	0	0	0	0	
Chainmill Properties Limited	46,290,000	0	40,000,000	0	40,000,000	0	0	0	0	
Kirkglade Limited	149,810,000	0	129,810,000	124,355,383	0	5,454,619	0	0	0	
Carlton House Investments Limited	12,440,000	0	12,440,000	10,690,000	0	1,750,000	0	0	0	
Fern Trustee 1 Ltd & Fern Trustee 2 Ltd	49,873,073	39,362,748	43,873,073	0	0	2,692,168	7,950,000	0	33,230,905	
Oriel Property Limited	32,999,542	0	23,429,675	5,088,804	17,734,182	143,855	462,834	0	0	
Total	302,732,615	39,362,748	260,872,748	149,865,517	59,322,852	10,040,642	8,412,834	0	33,230,905	

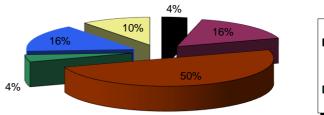



Reterence Obligation	No of Properties	No ot Tenants	Reterence Obligation Amount (Cut Off)	Cut off Valuation	Valuer	Valuation Date	Property Type	Region
1	5	26	11,320,000	14,300,000	Cushman and Wakefield, Healey and Baker	28/10/2005	Mixed Use - Industrial, Retail and Office	Jersey, UK
2	1	3	40,000,000	61,000,000	GVA Grimley LLP	03/05/2006	Office	London, UK
3	1	9	129,810,000	187,000,000	Jones Lang Lasalle	03/08/2006	Office	London,UK
4	3	43	12,440,000	15,500,000	GVA Grimley LLP	27/06/2006	Mixed Use Commercial	Midlands, UK
5	1	3	43,873,073	58,500,000	Jones Lang Lasalle	02/08/2006	Office	Scotland, UK
6	11	1	23,429,675	39,050,000	Colliers CRE	29/08/2006	Retail	UK, various
Total	22	85	260,872,748	375,350,000				

Obligation Amount



Cut off Valuation







Reterence Obligation	No ot Properties	No ot Tenants (Commercial)	Reterence Obligation Amount (Current)	Current Valuation	Valuer	Valuation Date	Property Type	Region
1	0	0	0	0				
2	0	0	0	0				
3	0	0	0	0				
4	0	0	0	0				
5	1	3	33,230,905	34,020,000	Lambert Smith Hampton	07/10/2016	Office	Scotland, UK
6	0	0	0	0				
Total	1	3	33,230,905	34,020,000				

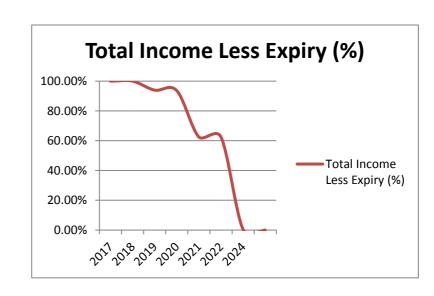


Rank	Tenant	Loan No.	Net Rental Income p.a (£)	%of Net Annual rent	Cumulative %
1	Network Rail Infrastructure	5	2,190,456	62.1	62.1
2	Transport Scotland	5	1,097,635	31.1	93.3
3	Scott Wilson Railways	5	213,248	6.1	99.3
4					
5					
6					
7					
8					
9					
10					





Year	Rental Income Expiring (%)	Total Income Less Expiry (%)	Rental Income Expiring / Breaking (£)	Total Income Less Expiry (£)
2017	0.00%	100.00%	0	3,525,793
2018	0.00%	100.00%	0	3,525,793
2019	6.05%	93.95%	213,248	3,312,545
2020	0.35%	93.60%	12,454	3,300,091
2021	31.13%	62.47%	1,097,635	2,202,456
2022	0.00%	62.47%	0	2,202,456
2024	62.13%	0.34%	2,190,456	12,000
2025	0.34%	0.00%	12,000	0



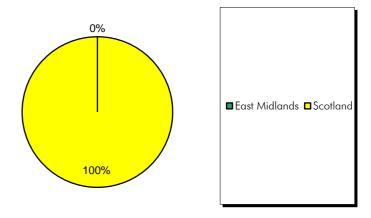


Loan	Lettable area (Sq ft)	Vacant area (Sq ft)	Vacancy % (cut	Vacancy (previous quarter)	Vacancy (current)
1	0	0	0.0%	0.0%	0.0%
2	0	0	0.0%	0.0%	0.0%
3	0	0	0.0%	0.0%	0.0%
4	0	0	0.8%	0.0%	0.0%
5	196,871	3,448	1.7%	1.75%	1.75%
6	0	0	0.0%	0.0%	0.0%
Total	196,871	3,448	0.81%	1.75%	1.75%

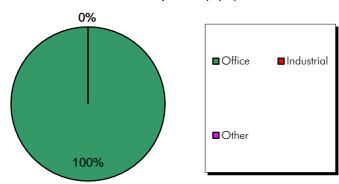
Region	Lettable area (Sq ft)	Vacant area (Sq ft)	Vacancy % (cut off)	Vacancy (previous quarter)	Vacancy (current)
London	0	0	0.0%	0.0%	0.0%
East Midlands	0	0	0.0%	0.0%	0.0%
Scotland	196,871	3,448	1.6%	1.75%	1.75%
S W England	0	0	0.0%	0.0%	0.0%
Wales	0	0	0.0%	0.0%	0.0%
N W England	0	0	0.0%	0.0%	0.0%
Other	0	0	0.0%	0.0%	0.0%
Total	196,871	3,448	0.81%	1.75%	1.75%

Sector	Lettable area (Sq ft)	Vacant area (Sq ft)	Vacancy % (cut off)	Vacancy (previous quarter)	Vacancy (current)
Office	196,871	3,448	0.8%	1.75%	1.75%
Industrial	0	0	11.8%	0.0%	0.0%
Other	0	0	0.0%	0.0%	0.0%
Mixed Use	0	0	0.0%	0.0%	0.0%
Retail	0	0	0.0%	0.0%	0.0%
Total	196,871	3,448	0.81%	1.75%	1.75%

Lettable Area by Region (Sq Ft)



Lettable Area by Sector (Sq Ft)





Loan 5

Fern Trustee 1 Ltd and Fern Trustee 2 Ltd

Loan Information			
Original Loan Balance	£43,873,073		
Current Loan Balance	£33,230,905		
Amortisation per quarter	per amortisation schedule		
Prepayment	0		
Status	Special Servicing		
Dividend Trap exceeded	No		

Property Information			
Number of Properties	1		
Location/s	Scotland		
Sector	Office		
Total sq ft	196,871		
Vacancy sq ft	3,448		
Vacancy rate	1.8%		
Passing Rent p.a.	£3,525,793		
Net Rent p.a.	£3,525,793		
No of Tenants	3		

Top 5 Tenants				
Tenant	Rent p.a.	Expiry Date	% of total rent	
Network Rail Infrastructure	£2,190,456	28/11/2024	62.1%	
Transport Scotland	£1,097,635	28/04/2021	31.1%	
Scott Wilson Railways	£213,248	28/11/2019	6.0%	
,	· · · · · · · · · · · · · · · · · · ·			

	Financial Information			
%	Whole	Securitised		
	Calculo	ation per CREFC		
Loan to Value	114.2	97.7		
ICR	441.1	544.9		
DSCR	113.8	119.6		
	Calculation per Facility Agreement			
Loan to Value	114.2	97.7		
ICR*	N/A	N/A		
DSCR	N/A	N/A		

^{* 12} month forward looking covenant - no longer calculated

Commentary

All surplus rental income is being cash swept and retained on Deposit. Nemus II Investors continue to receive interest, interest payments to the B Lender have been suspended.

Status Update from Special Servicer

May 2017- The works continue to make progress, albeit they are still about 1 month behind programme with Phase 1 recladding well progressed and preparatory works commenced on Phase 2. We are informed that the intention to complete the works in Summer 2018 remains unaltered, although as previously stated they remain weather dependant. In accordance with the terms of the Facility Agreement and the Standstill Letter, Default Interest has now become payable. At current interest rates, this is not expected to adversely affect the amortisation payments.

August 2017- Works on site have mainly paused due to the aftermath of the fire at Grenfell Tower in London. At the request of the Tenants, the contractor has undertaken to provide further information on the cladding specification and installation. It has been confirmed that the solid panels (as opposed to the majority which are glass) are of aluminium but, unlike Grenfell Tower do not involve the use of aluminium composite material which has a plastic core. The Contractor, with its advisers, have had meetings with those advising the Borrower and Tenants to discuss concerns and provide information, the latest meeting being held on 3 August. Unfortunately, given the threat of criminal charges arising out of the current police investigations as to the causes of the spread of the fire at Grenfell Tower, material manufacturers are reluctant to provide relevant information due to concerns arising in respect of other buildings. Additionally, the authorities are focusing investigations and remedial action on residential buildings. The original and replacement cladding is also firestopped at each foor and the original cladding was removed in 2003 as part of the original refurbishment.

November 2017- Following retesting, one type of insulation being used in the recladding of the building has been reclassified as Medium Risk rather than the Low Risk classification it had at the time it was specified. An alternative solution has been designed and is currently under discussion with representatives of the Borrower and its tenants. The latest indications are that as a result of work on site having to stop following the Grenfell Tower fire and the need to redesign some elements, the works are now expected to complete during autumn 2018.



Loan Obligations Repaid

Loan No	Loan Name	Original Loan Balance	Date Loan Repaid	Comments	
1	Castle Properties (Jersey) Limited	£11,320,000	25 October 2010 Loan Prepaid		
2	Chainmill Properties Limited	£40,000,000	04 September 2012	Loan Prepaid	
6	Oriel Property Limited	£23,429,675	05 March 2012	The loan matured on 31/10/2011. Through a combination of property sales and a refinancing exercise full repayment of the loan was finally completed on the 5th March 2012.	
3	Kirkglade Limited	£129,810,000	31 October 2016	Loan repaid at scheduled maturity	
4	Carlton House Investments Limited	£12,440,000	12 April 2017	Loan repaid through a combinantion of a property sale and refinancing	



 Arrears, Losses and Recove
--

1.1 Loan arrears at the end of the Collection Period.

Days in Arrears	No. of Accounts	Arrears Balance	Total Balance
1-90	1		
91-180	1		
> 180	1		

Commentary:

1.2 No loan enforcement proceedings had begun at the end of the Collection Period

Months in Arrears	No. of Accounts	Arrears Balance	Total Balance	Status	Provision	Comments
1-3	Nil	Nil	Nil	N/A	N/A	N/A
4-6	Nil	Nil	Nil	N/A	N/A	N/A
7-9	Nil	Nil	Nil	N/A	N/A	N/A
10-12	Nil	Nil	Nil	N/A	N/A	N/A
>12	Nil	Nil	Nil	N/A	N/A	N/A

Commentary:	

1.3 There are no ongoing loan enforcement proceedings

Borrower	Amount Written Off	Provision	Enforcement	Comments
N/A	Nil	N/A	N/A	N/A

-

There are no breaches of any terms of the Loans known to the Servicer likely to prejudice the value of the Loan

Borrower	Nature of Breach	Enforcement	Comments

Commentary	

Orders for possession have been granted in respect of: N/A

Orders for possession are pending in respect of: N/A

1.4



SPECIAL NOTICES ISSUED
NEMUS II (Arden) plc
No new notices posted in current period



<u>Issuer</u>

NEMUS II (Arden) plc 35 Great St. Helen's London EC3A 6AP

Swap Counterparty

HSBC Bank plc 8 Canada Square London E14 5HQ

Calculation and Reporting Agent

Wells Fargo Securitisation Services Limited, 25 Canada Square, London E14 5LQ

Loan Servicer and Special Servicer

CBRE Loan Services Limited, Henrietta House, Henrietta Place, London W1G 0NB

Loan Security Agent

HSBC Trustee (CI) Limited, 1 Grenville Street St Helier, Jersey JE4 9PF

Principal Paying Agent, Operating Bank

HSBC Bank plc 8 Canada Square London E14 5HQ

Cash Manager and Agent Bank

HSBC Bank plc 8 Canada Square London E14 5HQ

Note Trustee and Issuer Security Trustee

The Law Debenture Trust Corporation plc Fifth Floor, 100 Wood Street, London, EC2V 7EX

This report has been prepared by CBRE Loan Services Limited.

For further information please contact:

LoanServicing@cbre.com

Steve Ambridge (Primary Servicing) - 0044 (0)20 7182 2896 - steve.ambridge@cbre.com
David Martin (Special Servicing) - 0044 (0)20 7182 2468 - david.martin@cbre.com

This report and all previous reports can be viewed on a dedicated Investor website, please go to www.cbre.eu/nemus